Fine-grained control of LAMP component versions for Hosting Companies

Xander Lammertink

System & Network Engineering: RP1



UNIVERSITEIT VAN AMSTERDAM



Research question

How to migrate customers from LAMP hosting providers to a new type of LAMP hosting where versions of every component can be chosen?


- What is the current situation?
- What should be the situation?
 - Up- or downgrading components?
- How can this be migrated?

What is the current situation?

- Types of hosting
 - Shared hosting
 - Managed hosting
 - Unmanaged hosting
- Resources
- Updates

What software is currently used?

- LAMP-stack
 - Linux
 - Apache
 - MySQL
 - **P**HP









What should be the situation?

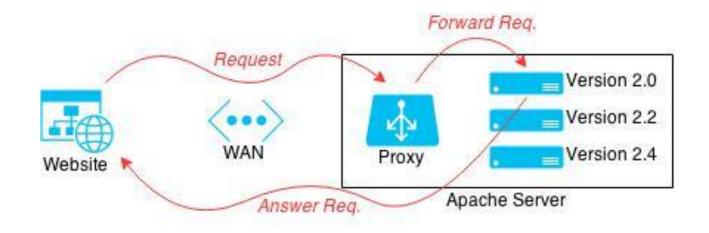
- Control version of components
- Centralized authentication

Linux - Authentication

- Current situation
 - /etc/passwd
 - /etc/shadow
- New situation
 - Centralized
 - Service that handles authentication
 - Kerberos & PAM

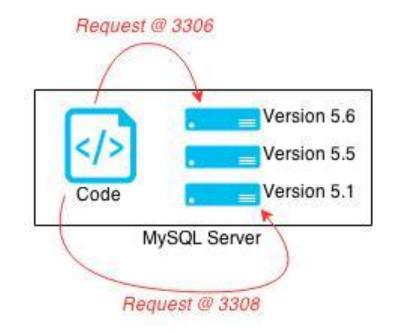
Apache

- Current situation
 - One instance per service
- New situation
 - Multiple instances per server
 - One instance per version
 - One instance as proxy



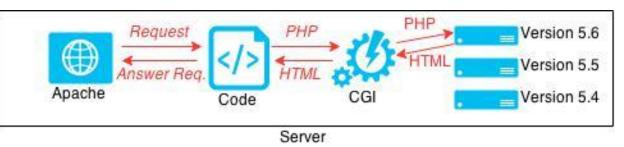
MySQL

- Current situation
 - One instance per server
- New situation
 - Multiple instances per server
 - One instance per version
 - Every instance running on different ports



PHP

- Current situation
 - One instance per server
- New situation
 - Multiple instances per server
 - One instance per version
 - MIME-type to decide version
 - CGI handles communication with PHP
 - .htaccess overwrites global configuration



So tell me... How to do that?

In a shared hosting environment

Authentication

- Use PAM module
 - pam_krb5_migrate.so
- Copy usernames from /etc/shadow

Apache

- "Setup-instance" script copies current installation
- Setup proxy
 - mod_proxy
- Setup instance

<VirtualHost *:80> # Setup proxy instance ServerName www.example.com ProxyPreserveHost On ProxyPass / http://127.0.0.1:81/ ProxyPassReverse / http://127.0.0.1:81/ </VirtualHost>

<VirtualHost example.com:81> # Setup normal instance ServerName www.example.com DocumentRoot /www/example </VirtualHost>

MySQL

- Install from source
 - Install directory
 - Port number

./configure --prefix=[directory] -with-tcp-port=[port]
make
make install

- Database is not migrated
 - MySQL Schema Transfer
 - MySQL Dump

PHP

• Apache

- Create MIME-type
- Associate MIME-type with CGI
- .htaccess

```
<Directory "/srv/www">
  # Create MIME-type
  AddType application/x-httpd-php56 .php56 .php
  AddType application/x-httpd-php55 .php55
  # Associate MIME-type
  Action application/x-httpd-php56 /cgi-bin/php56.cgi
  Action application/x-httpd-php56 /cgi-bin/php55.cgi
</Directory>
```

• Associate file extension with other MIME-type

AddType application/x-httpd-php55 .php

Conclusion

- All components can run multiple versions
- Usage depends on hosting type
- Authentication
 - Kerberos & PAM
- Apache
 - Proxy for redirection
- MySQL
 - Using different ports
- PHP
 - Via CGI

Suggestions for future work

- Performance
- LAMP using Windows, MariaDB, Pearl, Python, etc.
- Management panels (cPanel, DirectAdmin, etc.)

Questions?!